

Ethernet Gateway Modbus TCP IP Modbus RTU DAT3580-MBTCP

Phone: 561 779 5660 - e-mail:datexel@datexel.com - www.datexel.com



Ethernet Gateway Modbus TCP ◆ Modbus RTU

DAT 3580-MBTCP

EN-50022

about 160 gr.

FEATURES

Network interface Ethernet 10/100Base-T, Modbus TCP Telnet configuration **RJ45** connection

RS-485 Serial interface

Modbus RTU Master

Baud rate up to 115.2 Kbps

Distance up to 1200 m, up to 32 devices in multipoint

Removable screw-terminal connection

LED signalling for Link/Act Ethernet, serial RX-TX, power supply

Galvanic Isolation on all ways **EMC** compliance - CE mark

Suitable for DIN rail mounting in compliance with EN-50022

GENERAL DESCRIPTION

The gateway DAT3580-MBTCP allows to connect the Modbus RTU devices of a RS-485 network to the Ethernet network through the Modbus TCP protocol. By means of the Telnet interface it is possible to configure all the Modbus TCP side options (IP address, subnet mask, etc..) and the Modbus RTU side options (baud rate, etc...).

The device guarantees a full isolation between lines, allowing the use even in the heavy environmental conditions.

DAT3000 series devices are designed to be easily mounted on DIN rail, optimizing the space encumbrance. Whereas the thermal dissipation allows it, the devices can be mounted side by side, allowing a relevant reduction of space requiring. The connections are made by means of removable screw terminals, to simplify the handling of the devices.

LED signalling of Ethernet activity and data rx-tx on the serial line allows a direct monitoring of the system functionality. The connection is made by removable screw-terminals (supply and RS-485) and RJ45 plug (Ethernet).

DAT 3580-MBTCP is in compliance with the Directive 2004/108/EC on the electromagnetic compatibility.

The device is housed in a rough self-extinguishing plastic container which, thanks to its thin profile of 22.5 mm only, allows a high density mounting on EN-50022 standard DIN rail.

USER INSTRUCTIONS

DAT 3580-MBTCP can be connected directly to the SCADA, HMI or OPC-server software, that are implementing the Modbus TCP protocol. It is possible to connect up to 8 clients at the same time; each request sent by a client with the Modbus TCP protocol on the Ethernet network will be retransmitted with the Modbus RTU protocol to the slave devices connected on the RS-485 network. Just the response will be received by the device, it will be retransmitted to the client who sent the request. By means of Telnet interface, it is possible to set all the configuration options from any remote terminal

Default configuration:

IP address: 192. 168. 1 . 100 SubNet Mask: 255. 255. 255. 0 192. 168. 1 . 1 Gateway: RS485 setting: 38400, 8, n, 1

To configure the device by means of the Telnet interface, send the following command:

TECHNICAL SPECIFICATIONS (Typical @ 25 °C and in the nominal conditions)

Weight

Protocol Modbi Connection RJ-45 RS485 Interface Baud-rate up to 1 Max. distance / baud-rate ratio (recommended) (1) 2 Km (1 3 Km (1 4 Km (1	1 11 7	45 mA typ. @ 24Vdc 1500 Vac, 50 Hz, 1 min.
Protocol Modbi Connection RJ-45 RS485 Interface Baud-rate up to 1 Max. distance / baud-rate ratio (recommended) (1) 2 Km (1 3 Km (1 4 Km (1	JS TCP Isolations Power supply / Ethernet	1500 Vac, 50 Hz, 1 min.
Connection RJ-45 RS485 Interface Baud-rate up to Max. distance / baud-rate ratio (recommended) (1) 2 Km (10 Km) (10	Power supply / Ethernet	1500 Vac, 50 Hz, 1 min.
RS485 Interface Baud-rate up to 1 Max. distance / baud-rate ratio 1,2 Km (recommended) (1) 2 Km (3 Km (4 Km		1000 100, 00 112, 1 111111.
Baud-rate up to 1 Max. distance / baud-rate ratio 1,2 Km (recommended) (1) 2 Km (3 Km (4	Power supply / RS485-422	2000 Vac, 50 Hz, 1 min.
Baud-rate up to 1 Max. distance / baud-rate ratio 1,2 Km (recommended) (1) 2 Km (3 Km (4	Ethernet / RS485-422	2000 Vac, 50 Hz, 1 min.
Max. distance / baud-rate ratio 1,2 Km (recommended) (1) 2 Km (3 Km (4 K		2000 vac, 50 Hz, 1 Hill.
(recommended) (1) 2 Km (3 Km (4 Km (EMC (for industrial environme	onte \
(recommended) (1) 2 Km (3 Km (4 Km (` ` ` `	EN 61000-6-2
3 Km (4 Km (n @ 38400 bps Immunity	
4 Km (@ 19200 bps Emission	EN 61000-6-4
	@ 9600 bps	
5 Km /	@ 4800 bps Temperature & Humidity	
	@ 2400 bps	-20 ÷ +60 °C
7 Km (@ 1200 bps Storage temperature	-40 ÷ +85 °C
	Relative humidity (not condense	d) 0 ÷ 90 %
Number of modules in multipoint up to 3	32	
	Connection	
Switching time TX/RX (RS485) 150 us	Ethernet	RJ-45
	RS-485/422	removable screw terminals
Internal terminator resistance (optional) 120 O	hm	
, ,	Housing	
	Material	Self-extinguishing plastic
	Mounting	DIN rail in compliance with E
	Dimensions in mm.(W x H x T)	100 x 120 x 22.5

(1) - The maximum distance depends of: number of devices connected, type of cabling, noises, etc...

telnet 192.168.1.100 9999 3

INSTALLATION INSTRUCTIONS

The DAT 3580-MBTCP device is suitable for fitting to DIN rails in the vertical position.

For optimum operation and long life follow these instructions:

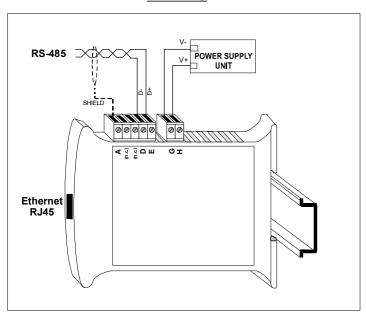
When the devices are installed side by side it may be necessary to separate them by at least 5 mm in the following case:

- If panel temperature exceeds 45°C and high power supply value(> 27Vdc).

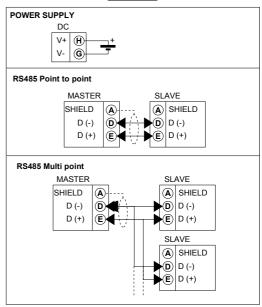
Make sure that sufficient air flow is provided for the device avoiding to place raceways or other objects which could obstruct the ventilation slits. Moreover it is suggested to avoid that devices are mounted above appliances generating heat; their ideal place should be in the lower part of the panel. Install the device in a place without vibrations.

Moreover it is suggested to avoid routing conductors near power signal cables (motors, induction ovens, inverters, etc...) and to use shielded cable for connecting signals.

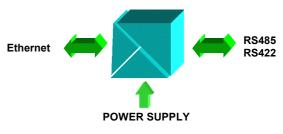
CABLING



WIRING



ISOLATION STRUCTURE



LIGHT SIGNALLING

LED	COLOUR	STATE	DESCRIPTION
PWR	GREEN	ON	Device powered
		OFF	Device not powered
RX	RED	BLINK	Data received on the RS485 port (blink frequency depends to baud-rate)
		OFF	No data reception
TX	RED	BLINK	Data transmitted on the RS485 port (blink frequency depends to baud-rate)
		OFF	No data transmission

DIMENSIONS (mm)

