

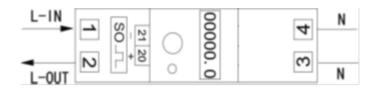
# RI-D36-80-P 230V 5/80A LCD

# Single Phase Energy Meter – 80A Direct With Pulse Output

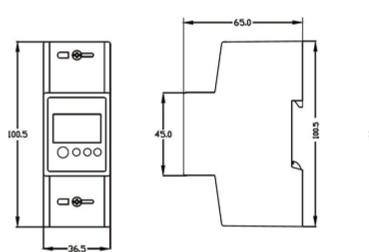
Current Range	5/80A
Voltage Range	230V
Impulse Constant (Red LED)	1000 Imp/kWh
Accuracy Class	1
Frequency	50/60 Hz
Display	LCD 5+1=99999. <b>9</b> kWh
LCD Total Energy	Forward / Reverse
Temperature Range	-20°C to 55°C
Max. Relative Humidity	75% Average / Short time value
	95%
Standards	EN62052-11 / EN62053-21
Power Of Consumption	≤0.4W, 8VA
Pulse Output	1000 Imp/kWh
	RL =1 Wh/Imp
	RA= 1 Wh/Imp
Pulse Width	90mS
Max. Terminal Wire mm <sup>2</sup>	10mm <sup>2</sup>

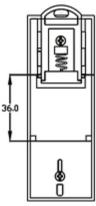


## KWh count resettable via front panel button



#### **Connection Diagram**





## Please Note

Installation of this device may only be performed by qualified personnel.

#### **Technical support**

In case you have any questions about our product, please contact Rayleigh Instruments on 01268749300.

#### Attention

The Meter housing is sealed. Warranty is void if the seal is broken or removed